

EMERGENCY PREPAREDNESS CHECK-UP

ANN HEPENSTAL EMERGENCY MANAGEMENT COORDINATOR AHEPENSTAL@LOSALTOSCA.GOV

JANUARY 20, 2022



AGENDA

- Quick overview: preparedness basics!
 - Family preparedness
 - Emergency notifications and alerts
- Evacuations
 - AlertSCC!
 - Zonehaven!
- Preparedness check-up



PREPAREDNESS BASICS

- Take an "All Hazards" approach!
- Register for emergency notifications
- Know what to do
 - Get trained on basic first aid skills
 - Drop, Cover, Hold On
 - Evacuation warnings/orders
- Know where to get reliable information
- Know your evacuation routes
 - 2 ways out of your home
 - 2 ways out of your neighborhood
- Define an emergency communications plan for your household
- Make emergency preparedness kits and plans for your household

Earthquakes Fire/Wildfire Flood Other Natural disasters

Natural gas, hazard chemical leaks Power outages/PSPS Other Technological Incidents

> Terrorism Other acts of crime

> > Pandemic!

PREPAREDNESS CHECK-UP

- Updated AlertSCC registration
- Reviewed exit from my home: at least 2 ways out!
- Looked at a map and found 2 ways out of the neighborhood, plus one using the "back roads"
- Practiced Drop, Cover, Hold On
- □ Made a Family Communications Plan
- □Updated our home emergency preparedness supplies

PREPAREDNESS CHECK-UP: EMERGENCY NOTIFICATIONS

AlertSCC – emergency notifications

- Local county emergency notification system sends alerts via voice, email and text messages
- Messages may be county-wide (like Shelter-in-Place notices!) or targeted by neighborhood
- <u>www.alertscc.org</u>
 - Register your home address and your contact info
 - Get everyone in your household registered
 - Put the contact numbers in your phone's address book
 - 408-808-7871
 - 650-947-2800



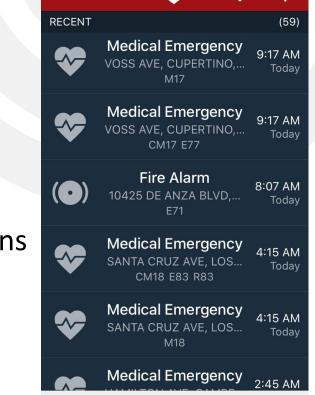


Saturday January 29: AlertSCC "Drill" Selected neighborhods in the City of Los Altos Check your status at Community.Zonehaven.com

NOT AN EMERGENCY NOTIFICATION TOOL ...

PulsePoint

- Download this app to follow local Fire Department
- PulsePoint shows fire department activity
 - Can be reassuring to know what's going on when you hear sirens
 - Tells you where/what the call for service is
- Does not notify you of issues: sign up for AlertSCC!



12:02 PM

SCCFD

7 🗖

Ο

🖬 AT&T 🛜

Æ

- And:
 - Shows AED machines nearby
 - You can sign up to receive alerts if someone near you needs CPR

000

PREPAREDNESS CHECK-UP: EVACUATION ROUTES

Where ever you are... How will you get out?

Two ways out!

When do I evacuate my home?

- Local authorities advise evacuation
- Red Flag warning (for fire)
- Structure is on fire or approaching the structure
 - In a wildfire: go early, don't wait!
- Structure is structurally unsound or threatened by downed trees or power lines
- When you feel unsafe

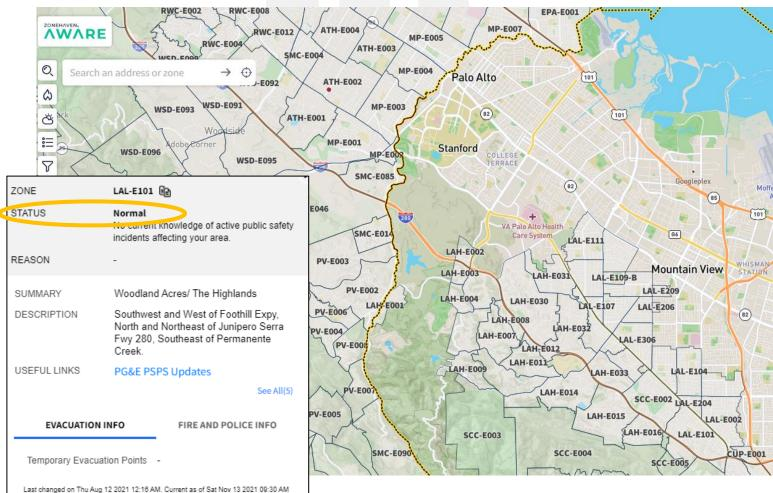




- Know your Zone
- Check your Evacuation Routes
- Register with AlertSCC

Los Altos Zones: LAL

- Last 2 digits are the same as your "BAT Zone" e.g. Zone 1
- Some "BAT Zones" are split into subzones, e.g. LAL-101 and LAL-201 with the first digit distinguishing them

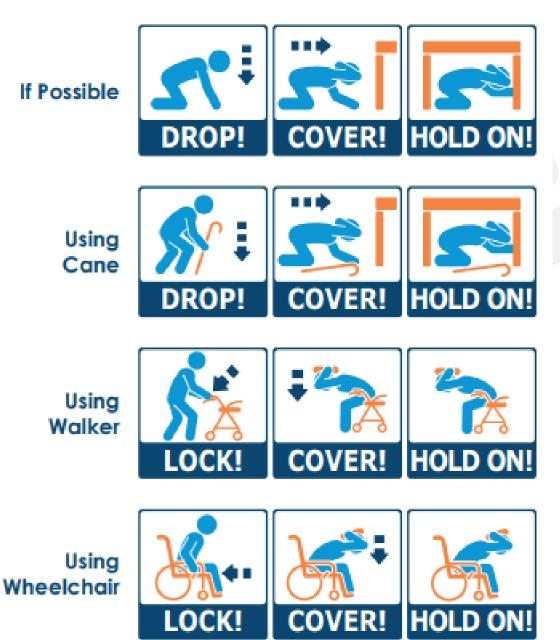


Community.zonehaven.com Check *Current Status* of your neighborhood

If You Feel Shaking or Get an Alert:

EARTHQUAKE SAFETY

- In a quake:
 - Drop! Cover! Hold on!
 - Lock! Cover! Hold on!
- After a quake:
 - Check yourself
 - Check your household
 - Help your neighbors



Seven Steps to Earthquake Safety



EARTHQUAKE SAFETY

Before a quake:

- Take steps to mitigate your risk
 - 7 Steps to Earthquake Safety
 - Seismic Retrofit: Earthquake Brace & Bolt Grant Program
- Put a pair of sturdy shoes under your bed, along with a working flashlight
- Download the MyShake early warning app

EARTHQUAKE BRACE+BOLT

Get up to \$3,000 Toward an Earthquake Retrofit

Sign Up to be Notified When Registration Re-opens

www.earthquakebracebolt.com/



Follow the Seven Steps to Earthquake Safety to be prepared to survive and recover from the next damaging earthquake. Learn more at **EarthquakeCountry.org/sevensteps**.

Prepare



Step 1: Secure your space by identifying hazards and securing moveable items.



Step 2: Plan to be safe by creating your emergency plan and deciding how you will communicate.



Step 3: Organize emergency supplies in convenient locations.



Step 4: Minimize financial hardship by organizing important documents, strengthening your property, and considering insurance coverage.



Step 5: Drop, Cover, and Hold On or other recommended actions (if you feel shaking or get an alert).



Step 6: Improve safety after earthquakes by evacuating if necessary, helping the injured, and preventing further injuries or damage.



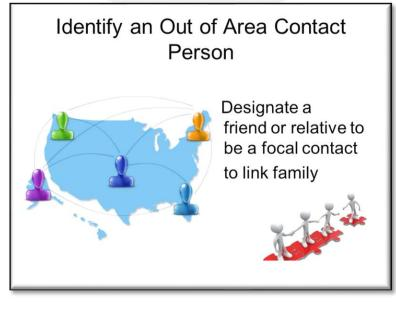
Step 7: Reconnect and Restore daily life by reuniting with others, repairing

www.earthquakecountry.org/sevensteps/

PREPAREDNESS CHECK-UP: COMMUNICATIONS PLAN

- Make a reunification plan
 - House fire... Area-wide disaster...
 - Where will we meet up?
 - How will we find each other?
- Establish Out of Area Contacts
 - Telephone & cell phone service may be interrupted
 - Texting may not work
 - All household members need to have the same outof-state contact
- Learn how to change your outgoing voicemail message, and pick up voicemail messages without your cell phone

losaltosca.gov/communicationplan



EMERGENCY PREPAREDNESS KITS

- If you don't have one—make your emergency preparedness kits!
 - "WUSH" bag "Wake up, Something's Happening"
 - Evacuation bag
 - Home emergency preparedness supplies
 - Vehicle Kit
 - Don't forget your pets!
- If you have one—check it!
 - Kits require maintenance
 - Food, water, batteries, medications need rotation to stay fresh
 - Other items may need to be replaced periodically
 - Family needs change! (Diapers... Tampons... Special foods...)
- Kit storage: cool, dry, shaded, accessible, not in the way...



Examples and kit content lists: losaltosca.gov/gobag

LEARN MORE!

- www.losaltosca.gov/emergencyprep
- www.losaltosca.gov/prepares

PREPARES Upcoming Training

Los Altos PREPARES presents educational programming throughout the year on emergency preparedness topics. Please join us for these free events and - Get Ready to Stay Safe!

Looking for past webinars? You can view the recordings "On Demand" HERE!

PREPARES Upcoming Training

Los Altos PREPARES presents educational programming throughout the year on emergency preparedness topics. Please join us for these free events and - Get Ready to Stay Safe!

Looking for past webinars? You can view the recordings "On Demand" HERE!

To join a RingCentral webinar from a phone or mobile device, please download the RingCentral Meetings app. To join from a PC for the first time, please allow extra time to download RingCentral.

Click here to get tips for installing RingCentral on a Mac.

Click here to view a screen-by-screen guide to joining a RingCentral webinar.

Los Altos PREPARES Upcoming Training			
Date	Торіс	Upcoming Webinars	Location &/or Link
ongoing	Disaster Preparedness & Home Safety Classes	On-line and in-person classes taught by Santa Clara County Fire Department, including preparedness, fall prevention, crime prevention & fire safety.	See flyer for full schedule.
January 20 (Thursday) 7:00 - 8:30 pm	Emergency Prep check up and Emergency Notifications	January's "emergency preparedness theme" is <i>Make a PlanI</i> Join this webinar to do a quick check on your emergency preparedness, get ideas for improving your plans, and learn about the emergency notifications tools that will help you take action to stay safe.	Register in advance for this webinar
January 25 (Tuesday) 12:45 - 2:00 pm	Be Ready: Be Prepared!	When a disaster strikes it may be several days before emergency services arrive in your neighborhood. Get prepared! Learn about bay area disaster risks, how to make a plan and prepare for a disaster, and how to stay informed during and after the disaster. Learn about important communication systems and how to communicate with your support network during and after a disaster. On-line class taught by Santa Clara County Fire Department.	Register here (webinar)
January 27 (Thursday) 7:00 - 9:00 pm	Stop the Bleed class	Seconds matter. Learn techniques that "regular people" can use after an event when someone is bleeding severely. With knowledge, you can take control and help to save a life. In-person class.	Grant Park Multipurpose Room, 1575 Holt Ave., Los Altos Register here
January 29th		Selected zones in the City of Los Altos will get a test message from AlertSCC today! Make sure you're signed up to get emergency notifications from AlertSCC - go to <u>www.AlertSCC.org</u> Wondering if you were supposed to get a	City of Los Altos will send a test AlertSCC

Emergency Preparedness

No one knows when disaster will strike. The City of Los Altos encourages residents to be prepared - whether the emergency is as simple as a power outage, or as serious as a major earthquake.

Residents are advised to prepare to be without basic services - water, gas, electricity, phone service - for at least 72 hours, as emergency resources may be overwhelmed in the event of a large-scale emergency. By gathering <u>basic supplies</u> and developing basic emergency preparedness skills to be selfsufficient for a few days, residents can allow for emergency services to be used by those who need it most.

The City of Los Altos is committed to preparing, responding and recovering from emergencies. The City adheres to the "All Hazards Approach" to enhance the ability for emergency services, private sector businesses, and community volunteers to work together in responding to and recovering from emergencies.

- Learn more about Community Emergency Preparedness in Los Altos: Los Altos PREPARES
- Find out about upcoming emergency preparedness educational webinars and events (as well as past ones for "on demand" viewing!) at <u>www.losaltosca.gov/prepares</u>.
- Learn more about "Prepare your Family in no Time" (This website was awarded the Girl Scout Silver Award!)
 - Created by Cadette Girl Scouts Taylor E. and Isha C.

City of Los Altos Emergency Operations Plan (Council Report)

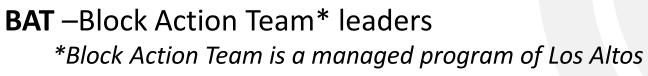


Are You

Ready?

COMMUNITY EMERGENCY PREPAREDNESS

LOS ALTOS BLOCK ACTION TEAM



Community Foundation









CERT – the Community Emergency Response Team Los Altos and Los Altos Hills CERT programs invite you to get CERT-trained and to join our local teams!

www.losaltosca.gov/cert

https://www.lahcfd.org/preparing-for-emergencies/learn-about-cert/

Hams—amateur radio operators support community

emergency communications

You're invited to join Los Altos Amateur Radio Emergency Services <u>www.laares.org</u> or the Los Altos Hills program (contact the LAH Emergency Communications Commission)

Volunteers train to be ready to support the community's emergency response: assess the damage, help their neighbors, provide basic first aid and search and rescue, support emergency communications



THANKYOU!



AHEPENSTAL@LOSALTOSCA.GOV



<u>WWW.LOSALTOSCA.GOV/EMERGENCYPREP</u> <u>WWW.LOSALTOSCA.GOV/PREPARES</u>

